

# SMITH CONTRACTOR LABOR SAVING AND VALUE ADDED PRODUCTS

From prefabrication to install, these products help save you time and money at every stage of the project.





Fig. No. 4020



Fig. No. 1015



Fig. No. 5515



Figure No. 5515-R

# SAVE TIME & MONEY WITH JAY R. SMITH MFG. CO.

Labor Saver<sup>®</sup> fixture supports for water closets, lavatories, and toilets help you complete jobs faster and more efficiently.

#### TIME ADDS UP

Each Labor Saver fixture support can save you 15-20 minutes on installation time per support. This adds up to hours over the course of a job!

#### HOW?

Labor Saver fixture supports come pre-assembled! Supports feature a one-piece, unitized construction, while the Quarterback Water Closet Support ships with legs and faceplate already attached.

#### • Pre-assembly means...

- No missing parts
- Faster install at pre-fab shop creating
- faster install on jobsite
- Less waste

#### Stocked for shipment

- Quicker order fulfillment
- Ability to take on rush projects

#### ENHANCED PREFABRICATION CAPABILITIES

- Assemble any number of fixture supports
- Many options for battery prefabrication style
- All supports feature numerous attachment points for maximal flexibility.
- Transport entire battery to job site as one piece.

#### PREFABRICATION SAVES

- Time
- Labor
- Money

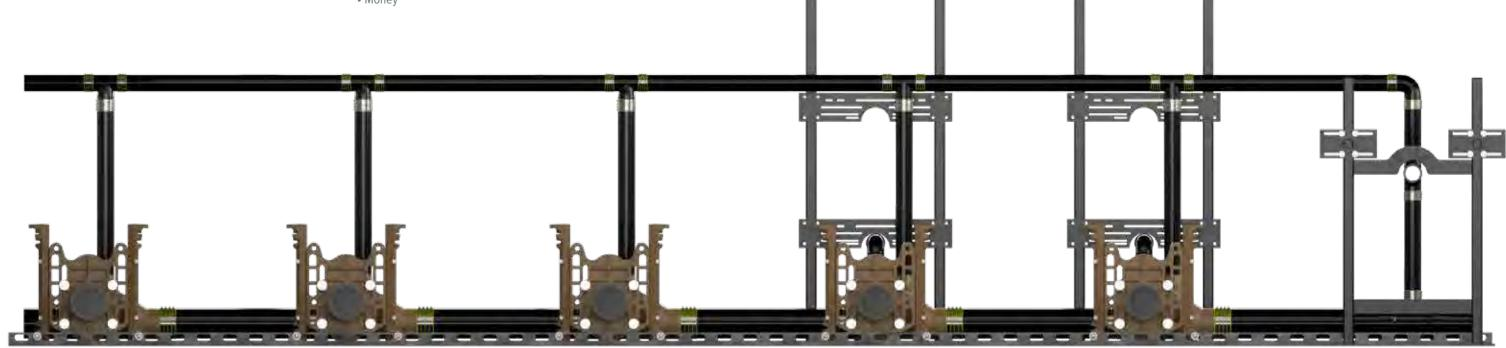




- per foot (Fig. No. 0710-TAB) • Fixture-specific arms eliminate
- configuration and/or adjustment · Height and side-to-side adjustment

using four nuts

**Urinal Support** with Hanger Plate Fig. No. 0617



Our labor-saving fixture supports feature a number of attachment points, making it easy to prefabricate and plumb batteries before transporting to the job site.

## LABOR SAVER<sup>®</sup> SUPPORTS



Lavatory Support with Concealed Arms Fig. No. 0710



## QUARTERBACK<sup>®</sup> WATER CLOSET SUPPORT

## LABOR SAVING FEATURES





Left, right, double, and vertical fittings available. Fittings with auxiliary inlet option tie in nearby urinal or lavatory

. . . . . . . . . . . . .

. . . . . . . . . Optional auxiliary inlet

....

36" long barrel fittings connect fixtures supports to each other, eliminating pipe connections and possible leak points

. . . . . . .



Legs provide numerous mounting options for fixture support battery prefabrication or flush valve supply line support

. . . . . . . . . . . . .

Legs provide enough space for job-site adjustments between studs



Faceplate kit arrives with legs pre-secured to faceplate. Adjust-to-wall and O-ring style faceplate kits available




Easy access to faceplate bolts for quick adjustment during prefabrication



installation (anchor is installed through notch in bottom of foot)

## BATTERY PREFABRICATION OPTIONS



Batteries shown are for prefabrication and example only and are not methods for permanently anchoring the battery.



Iron Mounted Top Mount with Brackets



Angle Iron Floor Mount



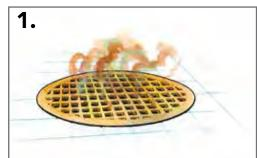


# QUAD CLOSE<sup>®</sup> "STINK STOPPER" TRAP SEAL DEVICE

10 Year Warranty, Simple to Install and Easy to Remove—No Special Tools Needed, Fits Almost Any Floor Drain

The Answer to Infrequently Used **Floor Drains and** Sewer Gas Odors









The Stink Stopper is inserted into the strainer throat...



This is a job for the Stink Stopper!

. . . . . . . . . .



And sewer gas emissions are sealed off



Easy to Install—Insert the device in the drain outlet until it is flush with the bottom of the drain or top of the outlet piping. For strainers, insert the trap seal as low as possible into the throat of the strainer.

A value for the purchaser—Designed to handle a wide range of pipe and internal drain body diameters. Can be retrofitted into existing drains



**Quad Close Trap** Seal Device Figure No. 2692



Available in 1-1/2", 2"\*, 3"\*, 3-1/2"\*, 4"\*, & 6" sizes








# TWIST-TO-FLOOR<sup>®</sup> ADJUSTABLE **CLEANOUT TOPS**

Versatility in Adjustment Before and After the Pour





Patent No. 8,844,572

- Top frame stays in place when cover is removed
- Thicker finished floor cover reinforced with support ribs for strength and durability
- Smooth outside surface of the top assembly and thread protector Styrofoam ring maximize adjustment during and after the finished floor concrete pour




#### Ferrule Assembly Features:

- Top assembly offers easy attachment to ferrule.
- Easy to install clamping device.
- Cast iron clamping device providing maximum clamping force to the membrane.



## ADJUSTABLE ROOF DRAIN

Easily adjusts to accommodate variations in insulation depth

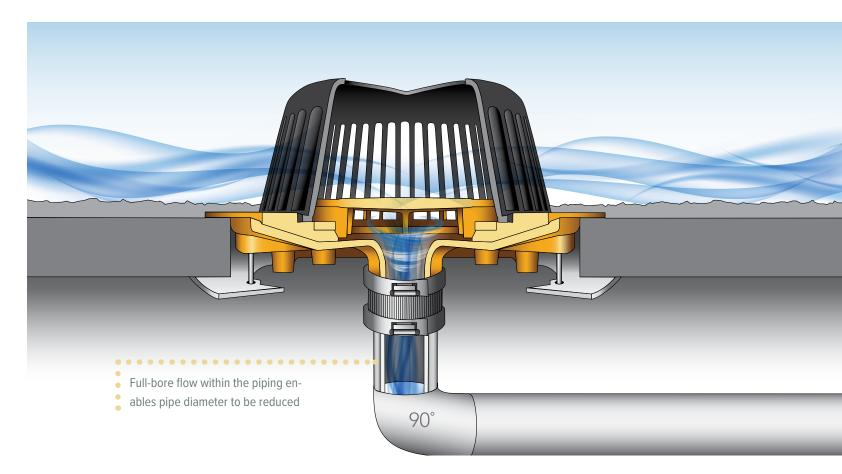




Every bit of time savings counts over the course of a job. With the adjustable Roof Drain, you can:

- Simplify with one product rather than several of different sizes
- Make on-the-fly adjustments as needed
- Adjust to a wide range of sizes—from 1 1/4" to 4"

Full-bore flow in smaller pipes reduces material cost







Siphonic Roof Drain Figure No. 1005



Siphonic Gutter Drain Figure No. 1605

. . .

## SIPHONIC ROOF DRAIN

• Siphonic action is independent of pipe pitch or gradient.

• Smaller pipe diameters allow maximum use of open space and reduce material costs

• Minimizes slab installation costs

• Promotes self-cleaning of debris from the piping system.

• Fully tested and certified in accordance with ANSI/ASTM A112.6.9 "Siphonic Roof Drains"

## DECK PLATES

Creates a flat surface for the drain to sit on

- \* Recesses drain slightly to prevent water build-up
- \* Pre-assemble deckplate to drain, saving time at job site
- \* Only one rectangular penetration needed for deck plates with multiple drains

and install as one piece

Pre-assemble drain and deck plate

Low Profile Dome with Deck Plate Fig. No. 1010-RDP

> Single and multi-drain configurations available .......



• Adjustable to compensate for insulation thickness. Overall adjustment height of 6-3/4" • Drain Elevator is outside of the waterway, eliminating leaks • Top adjustment at deck for an easier and more secure installation

The cast thread design provides for a quick adjustment—up or down with just one turn

. . . . . . .



Elevates Figure Numbers 1005, 1010, 1070 and 1080 type roof drains

**Roof Drain and Overflow Drain** with Deck Plate Fig. No. 1800

# TOP MOUNT DRAIN ELEVATOR

## Adjustable time-saving device eliminates need for additional products



Top mount reversible collar eliminates the need for a conventional extension, underdeck clamp and sump receiver


**Top Mount Drain Elevator** Fig. No. 1010DEK



## **GUARDIAN PLUS DUAL CHECK HYDRANT**

## Repair At Your Convenience

Shut off water right at the hydrant-no need to shut off service to the entire building!





**Guardian Plus Dual Check® Box Hydrant** with Integral Stop Water Service Shut-off Valve and Non-Freeze Protection Fig. No. 5515

- Self draining, non-freeze hydrant with dual check valve and integral vacuum breaker
- 3/4" (19) inlet and hose connection
- Bronze hydrant with stainless steel face
- Flush installation eliminates catch points
- Sized to one standard brick
- Available with or without tamper-proof, locking enclosure

#### **Specifications:**

- Complies with ASME A112.21.3M
- Complies with ASSE 1019B, 1052 and 1053
- IAPMO Listed, File #2749



## CUT LABOR TIME BY 75%

## Cored Drill Hydrant Box offers easy install in concrete buildings

Designed for tilt-up concrete buildings, this hydrant box can cut installation time by 75% or more. Once the building is erected and plumbed, just drill a 6" hole in the wall and slide the hydrant right in.

Fits 6" Diameter Cored Drill Hole


Stainless Steel Cored Hole Drill Hydrant Box with Guardian Plus Dual Check® Hydrant with Integral Water Service Shut-off Valve Figure No. 5515-R

- Self draining, non-freeze hydrant with dual check valve and integral vacuum breaker
- Frame, cover & housing are made of 16 gauge, type 304 stainless steel
- 3/4" inlet and hose connection
- Locking hinged cover opens 180°
- Flush installation eliminates catch points

#### Specifications:

- Complies with ASME A112.21.3M
- Complies with ASSE 1019B, 1052 and 1053
- IAPMO Listed, File #2749











2781 Gunter Park Dr. East • Montgomery, AL 36109-1405 • United States Tel 334-277-8520 • www.jrsmith.com

#### WARNING: Cancer and Reproductive Harm - www.P65Warnings.ca.gov

#### INNOVATIVE SPIRIT AND Engineering foundation

"What sets us apart from competitors is our engineering and spirit. We have a 'can-do' spirit. If you ask us to do something, we will do it or figure out how to do it. That's the part our customers like, that's the part we like."



SPM 0926 4/21

BRANDS BUILT TO LAST!™

morrisgroup.co

- Don Morris, President and CEO